# Deterministic Clock Gating to Eliminate Wasteful Activity due to Wrong-path Instructions in Out-of-Order Superscalar Processors<sup>1</sup>

Nasir Mohyuddin, Kimish Patel and Massoud Pedram
Department of Electrical Engineering (Systems)
University of Southern California, Los Angeles, CA, USA
E-mail: {mohyuddi,kimishpa,pedram}@usc.edu

Abstract - In this paper we present deterministic clock gating schemes for various micro architectural blocks of a modern out-of-order superscalar processor. We propose to make use of 1) idle stages of the pipelined function units (FUs) and 2) wrong-path instruction execution during branch mis-prediction, in order to clock gate various stages of FUs. The baseline Pipelined Functional unit Clock Gating (PFCG), presented for evaluation purpose only, disables the clock on idle stages and thus results in 13.93% chip-wide energy saving. Wrong-path instruction Clock Gating (WPCG) detects wrong-path instructions in the event of branch misprediction and prevents them from being issued to the FUs, and subsequently, disables the clock of these FUs along with reducing the stress on register file and cache. Simulations demonstrate that more than 92% of all wrong-path instructions can be detected and stopped from being executed. The WPCG architecture results in 16.26% chip-wide energy savings which is 2.33% more than that of the baseline PFCG scheme.

#### I. INTRODUCTION

Power dissipation and the resulting temperature rise have become the dominant limiting factors to processor performance and constitute a significant component of its cost. Expensive packaging and heat removal techniques are required to achieve acceptable substrate and interconnect temperatures in high-performance microprocessors. The total amount of power required to distribute the clock signal across a microprocessor chip is as large as 20-40% of the total power consumption [1].

Clock gating is a well known technique used to reduce power dissipation in clock associated circuitry. The idea of clock gating is to shut down the clock of any component whenever it is not being used (accessed). It involves inserting combinational logic along the clock path to prevent the unnecessary switching of sequential elements. The conditions under which the transition of a register may be safely blocked should automatically be detected. This problem is the target of our paper.

In out-of-order superscalar processors, branch misspredictions cause wrong-path instructions to be executed since there is a lag between the branch prediction, actual branch resolution, and subsequent commit of the branch. The wrong-path instructions are of course never committed to the actual state of the processor; however, because they are issued and executed, they can give rise to two negative effects: performance degradation and power waste.

Many researchers have worked on eliminating or reducing the power consumed by wrong-path instructions. These schemes are primarily probabilistic in nature. They rely on some kind of branch history as explained next. The pipeline gating technique of [2] assigns confidence levels about their prediction accuracy to branches. When the number of low confidence branches exceeds a preset threshold, the instruction fetch and decode are stopped. This method suffers from both performance overhead and lost energy saving opportunities since some low confidence branches may be predicted correctly while some high confidence branches are in fact predicted wrongly. Reference [3] improves on the all-or-nothing throttling mechanism of [2] by having different types and degrees of throttling.

In [4] the authors propose a deterministic clock gating approach which takes advantage of the resource utilization information available in advance. When it is known ahead of time that some of the processor resources will not be used, clock gating signals are generated, at the issue stage, to clock-gate these resources during their idle times. Another approach, called transparent clock gating [5], enhances the existing clock gating in latch-based pipelines by keeping the latches transparent by default i.e., by not clocking them. Latches are clocked only when there is a need to avoid a data race condition. Register level clock gating of [6] introduces the concept of clock gating parts of stage registers i.e., when there are not enough instructions to be issued, parts of stage register associated with the issue stage are clock gated.

Most of the previous work on clock gating either ignores the fact that a noticeable fraction of the total power is dissipated in executing wrong-path instructions during branch misprediction or use a probabilistic approach to avoid the resulting power waste. In this paper we take branch misprediction as an opportunity for clock gating the

<sup>&</sup>lt;sup>1</sup> This research was sponsored in part by a grant from the National Science Foundation.

unnecessarily-used processor resources by *deterministically* detecting the wrong-path instructions.

#### II. MOTIVATION

of the currently available state-of-the-art microprocessors employ aggressive branch prediction in order to boost performance. Although branch predictors help increase the processor performance, when a branch is mispredicted, many of the wrong-path instructions (i.e., instructions that are on the predicted path of the mispredicted branch) are still executed. Due to the out-oforder execution in modern processors, at the time when a branch is resolved and found to be mispredicted, there can be a mix of correct path and wrong-path instructions in the execution pipelines and the instruction queue. Because of prohibitive complexity of selective squashing mechanism, many processor architectures do not flush the pipeline until the mispredicted branch reaches the head of the ReOrder Buffer (ROB) so that one is assured that all the instructions on the correct path have retired (Note that instruction fetch and decode are stopped upon detecting a branch misprediction). As a result many of the wrong-path instructions are still executed only to be thrown away when the pipeline is flushed. Figure 1 on the primary Y-axis (left) shows the fraction of instructions that are executed but never committed (retired), due to mispredicted branches with respect to the total number of instructions executed. This estimate is obtained from simplescalar simulation, using the processor configuration that is described in detail in the experimental results section, which shows that on average around 8.29% of the executed instructions are due to mispredicted branches. These instructions not only consume power in functional units during their execution, but also consume power in (i) register file (RF) by reading their input operands; and (ii) caches by executing wrongpath loads. The impact of these wrong-path instructions on power dissipation is even more severe with deeper pipelines on account of increased branch misprediction penalty.

As stated earlier, many of the wrong-path instructions are executed even after the branch is resolved. More precisely, when a branch is resolved to be mispredicted, there may exist wrong-path instructions which a) have already been issued and thus they either are in the pipeline or have been completed (type (i)), or b) have not been issued yet, i.e., they are still in the issue queue (IQ) (type (ii)). By the time the mispredicted branch reaches the head of the ROB, many of the instructions which are still in IQ (type (ii)) could be issued to execution units. It is quite expensive (from a hardware cost and control point of view) to identify and prune type (i) instructions. Fortunately, it is easy to stop the second set of instructions from being issued, which in turn can result in considerable power saving.

In Figure 1 on the secondary Y-axis (right), the bars on the left within each set show the average number of type (i) + type (ii) instructions when the mispredicted branch retires.

This number tells us the average number of wrong-path instructions that could be prevented from being issued if we had a perfect oracle that would tell us which instruction is or will be in the wrong-path. The bars on the right within each set show the average number of type (ii) instructions when the mispredicted branch retires, i.e., the wrong instructions issued after the branch is resolved to be mispredicted and before it retires. These are the wrong-path instructions which can actually be prevented from being issued and executed. These results show that 92.63% of the wrong-path instructions are issued after the branch is resolved, which provides a great opportunity for power saving via clock gating.

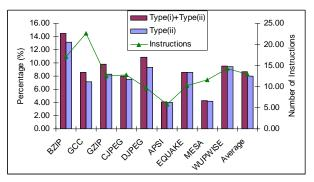


Figure 1. Percentage of wrong-path instruction over total instructions executed and average number of wrong-path instructions per mispredicted branch.

#### III. PROPOSED CLOCK GATING ARCHITECTURE

Based on the aforesaid observations, we present two clock gating techniques that 1) make use of idle cycles in pipelined functional units when some stage of the functional unit is idle, and 2) prevent wrong-path instructions of type (ii) from being issued.

The first clock gating technique, called Pipeline Functional unit Clock Gating (PFCG), is straightforward and is presented and implemented here only to serve as a baseline against which the power efficiency of a second technique i.e., WPCG, is compared.

## A. Pipelined Functional Unit Clock Gating

Figure 2 depicts the PFCG technique at the architectural level. The proposed architecture utilizes the idleness of various stages of structurally-pipelined functional units in a processor pipeline.

Note that different stages of a pipelined FU can be idle due to any of a number of reasons:

- Typically the total number of FUs, including integer and floating point functional units, is larger than the processor's issue width. Hence not all the FUs are used in every cycle of the program's execution.
- Different applications exhibit different degrees of instruction level parallelism (ILP) and therefore the FU's usage varies across different programs.

- Different application programs exercise different sets of FUs. For example, integer programs will be using completely a different set of FUs (integer ones) compared to the floating point programs.
- O Because of structurally pipelined FU with multi clock cycle latencies (but throughput of 1 operation per cycle), depending on the number of operations that are concurrently being executed on the same functional unit, one or more stages of the pipelined FU may be idle at any given clock cycle.

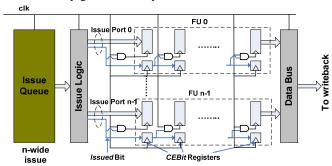


Figure 2. PFCG Architecture.

In the modern processors, the decoded instructions, after renaming, are stored in an issue queue (IQ), where they wait for their input operands to become available (if these operands are being produced by some instruction in the pipeline). The issue logic examines all instructions that have both of their operands ready and issues n instructions (for an issue width of n) to appropriate FUs assuming that the corresponding FUs are available. We define a pipeline stage of an FU as an input register set plus the combinational logic that succeeds it. In the presented clock gating (CG) architecture, each stage register set of the FU is appended with a one-bit register called Clock Enable Bit register (CEBit). The CEBit of stage i of FU j controls the clock of stage i+1 of that FU. (Note that since the last stage of the FU will not be used to gate any clock signal, it is not appended with the CEBit).

The clock fed to each stage register set, except for the *CEBit* register which is never clock gated, goes through an AND gate. The AND gate essentially takes the clock and the *CEBit* of the previous stage and performs logical AND on them to produce the clock that will be fed to the current stage. Hence, during a particular clock cycle, if the *CEBit* of the previous stage is '0', the clock for the current stage is masked for that cycle. As shown in the figure, the *CEBit* propagates through subsequent stages at each clock cycle thanks to the *CEBit* shift register structure.

The *CEBit* register of the first stage of each FU is set either to '0' or to '1' by the issue logic via the *issued bit* (cf. Figure 2). If, during a particular cycle *m*, no instruction is issued to the FU, then the *issued bit* will be set to '0', indicating that no instruction is issued to this particular FU during cycle *m*. The *issued bit* is also used to gate the clock of the first stage. In the subsequent clock cycles as the

CEBit travels through the subsequent stages of an FU, it appropriately gates the clock of those stages.

### B. Wrong-Path instruction Clock Gating

We saw in section II that on average 8.29% of the total executed instructions are never committed due to wrongpath instructions on mispredicted branches. Figure 1 showed, on average, how many wrong-path instructions can be prevented from being issued when the branch is resolved and is known to be mispredicted. As seen, when the branch is mispredicted, majority of the issued wrong-path instructions can be blocked since the majority of these wrong-path instructions are still in IQ. Therefore, we propose a clock gating technique that eliminates the switching activity in the logic and the stage registers due to wrong-path instructions.

Figure 3 shows the architecture of Wrong-Path instructions Clock Gating (WPCG). Note that when a branch is resolved to be mispredicted, the instructions in the IQ may be correct path instructions (i.e., instructions that were fetched before the mispredicted branch instruction) or wrong-path instructions (i.e., instructions that have been fetched after the mispredicted branch instruction). Therefore, in the WPCG architecture, the IQ is augmented with some logic to determine whether the instruction selected by the issue logic is a wrong-path instruction or not.

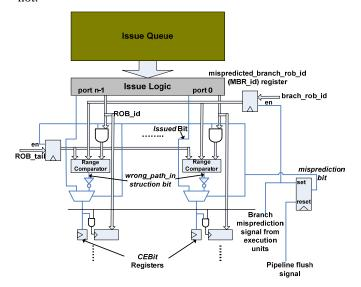


Figure 3. The WPCG architecture.

As depicted in Figure 3, the misprediction bit is set to '0' initially when the correct path instructions are being executed and no branch misprediction has taken place. When a branch is resolved to be mispredicted, the mispredicted\_branch\_rob\_id (MBR\_id) register is updated with the ROB ID of the branch (branch\_rob\_id) in the next clock cycle. At the same time, the misprediction bit will be set to '1'. This will enable the range comparator in front of each issue port of the IQ, which will subsequently determine

whether the instruction being issued is a wrong-path instruction or not.

The AND gate in front of each issue port essentially takes the ROB ID of the selected instruction and ANDs it with the misprediction bit. This is necessary since we do not want unnecessary switching activity in the comparator circuit when the branch is predicted correctly. Hence, in the event of misprediction, the ROB ID of the selected instruction is available to the comparator. Furthermore the comparator also receives the tail of the ROB as input to determine if the selected instruction is between the mispredicted branch and the tail of the ROB. If it is, then the comparator will output a '1', indicating that the selected instruction is in the wrongpath and thus it should not be executed. The inverted output of the comparator goes to a 2-to-1 MUX controlled by the misprediction bit.

In the event of a misprediction, the inverted output of the comparator is chosen to set the value in the *CEBit* register of the first stage of the FU. This output is also used to clock gate the first stage register set of the FU. Note that when the

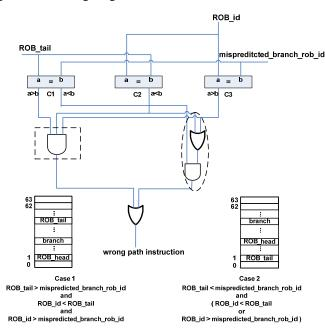


Figure 4. Circuitry used to detect wrong-path instructions. branch is not mispredicted, the added circuitry is functionally equivalent to the PFCG architecture (cf. Figure 2) and consumes minimal power since there will be no switching activity in the comparators.

When the head of the ROB reaches the mispredicted branch, we will flush the ROB and the pipeline. At that time, the misprediction bit will be reset so that starting with the next clock cycle, the WPCG is disabled.

It is important to emphasize the fact that, in out-of-order processors all types of instructions can be potentially executed out of order, and therefore, branches can also be executed out of order. Hence, once we detect a branch misprediction and update the MBR\_id register and set the

misprediction bit to '1', it is possible that an older branch gets executed and gets resolved to be mispredicted. An older branch can still be issued and executed since it falls into the correct path with respect to the mispredicted branch whose ROB ID is stored in the MBR\_id register. Therefore, if an older branch is resolved to be mispredicted, we should update the MBR\_id register with the ROB ID of the justresolved older branch since updating the MBR\_id register with this new branch will cover more wrong-path instructions. For the sake of completeness we mention that if a younger branch gets resolved to be mispredicted, then we do not alter the content of MBR\_id register. Note however that this scenario is not possible since if a branch is younger than the branch whose ROB ID is in the MBR\_id register, then the younger branch will fall into the category of wrong-path instructions with respect to the branch whose ROB ID is in MBR id register. Thus if a branch is resolved to be mispredicted while the misprediction bit is set to '1'. then this newly mispredicted branch must be older and we update the MBR id register. Since we update the MBR id register any time a branch is mispredicted, we are already taking care of this scenario.

Furthermore, it is possible that more than one branch gets resolved to be mispredicted in the same cycle. In this case, ideally, we would like to select the branch that is the oldest and update MBR\_id register with the ROB ID of that branch. But this would require comparison between the ROB IDs of all the branches that are resolved to be mispredicted in the same cycle. Our simulation results show that, on average, only 6.25% of the total mispredicted branches are resolved in the same cycle. Therefore, in order to avoid the overhead of multiple range comparators, we select only one of the mispredicted branches from one of the Branch Execution Units with a predefined priority.

#### C. Hardware Overhead

Figure 4 shows the design of the range comparator block used in the WPCG architecture. As shown in the figure we actually need 3 comparators. This is because the ROB is a circular queue where the head of the ROB points to the earliest (oldest) instruction whereas the tail of the ROB points to the latest (youngest) instruction.

Due to this circular queue structure, we must deal with two different scenarios in order to determine whether the instruction being issued is a wrong-path instruction or not. For this purpose, we use three comparators. Comparator C1 compares the tail of the ROB with the ROB ID of the mispredicted branch. Comparator C2 compares the ROB ID of the instruction being issued (ROB\_id) with the tail of the ROB whereas comparator C3 compares the ROB ID of the instruction being issued with the ROB ID of the mispredicted branch. Essentially we want to determine if the ROB ID of the instruction being issued is in between the mispredicted branch and ROB\_tail. If so, the ROB ID belongs to the wrong-path instruction since the instructions

following the branch are from the mispredicted path. As shown in the Figure 4 there are two possible scenarios:

- o Case 1: ROB\_tail is larger than the mispredicted branch's ROB ID (mispredicted\_branch\_rob\_id in Figure 4). In this case the instruction being issued is on the wrong-path exactly if its ROB ID is larger than the mispredicted\_branch\_rob\_id *and* smaller than the ROB\_tail. This task is accomplished by the AND gate in the dotted rectangle.
- O Case 2: ROB\_tail is smaller than the mispredicted\_branch\_rob\_id. In this case the instruction being issued is on the wrong-path exactly if its ROB ID is larger than the mispredicted\_branch\_rob\_id *or* it is smaller than the ROB\_tail. This task is accomplished by the gates in dotted oval.

Notice that the inputs of the comparators do not switch when the branch is not mispredicted. This is due to the fact that the ROB\_tail and mispredicted\_branch\_rob\_id registers (cf. Figure 3) are updated only in the event of misprediction. Therefore, they do not consume any power during the correct path execution. We implemented this circuit in Hspice and carried out the energy overhead analysis. The results presented in experimental section account for this overhead.

# D. Timing Overhead

Potentially there can be a timing penalty for routing the misprediction bit and the mispredicted\_branch\_rob\_id from the Execution stage back to the Issue stage. In the conventional processor implementations the branch misprediction information is sent to the Fetch and the Commit stages and the additional routing cost to get it to the Issue stage could be quite low. Hence we expect that this additional reverse signal path to have little or no impact on the clock cycle time. If, however, this becomes a concern, then we can also pipeline the reverse routing path for the misprediction bit signal from the Execution Unit to the Issue Logic; this will allow some wrong-path instructions to be issued into the pipeline, which reduces the energy savings of the WPCG technique, but will have no other performance or functional effects.

More generally, the WPCG architecture adds some logic to determine if the instruction is a wrong-path instruction, and thus, it adds some delay although the impact of this delay on the clock cycle time depends on which pipeline stage is the most timing critical one. In the worst case scenario, we must pipeline the issue logic, resulting in an extra clock cycle penalty for detecting wrong-path instructions. This additional stage will be bypassed when the branches are predicted correctly and therefore the penalty reduces to the Mux delay without any extra clock cycle penalty. In our simulations we pipelined this logic to account for the worst case scenario when the delay of the logic is too high to be accommodated within the same cycle of the issue. Therefore simulation results account for the

associated performance penalty and are presented in experimental section.

#### IV. EXPERIMENTAL RESULTS

To carry out the evaluation of the proposed clock gating scheme, we used a simplescalar-based simulation platform. The PFCG and WPCG methods were implemented in simplescalar [7] with appropriate modifications to simplescalar to implement realistic branch execution. The processor model used for the evaluations is described in Table 1. The benchmarks used for the evaluation included a few integer SPEC 2000 benchmarks (bzip, gzip, gcc) and a few floating point SPEC 2000 benchmarks (wupwise, apsi, mesa, equake) [8] along with a couple of multimedia benchmarks (djpeg, cjpeg) [9] . A subset of benchmarks was chosen which exhibits the same average branch prediction rate as that of the full suite it is representing. All benchmarks were run by fast forwarding 300M instructions followed by cycle accurate out of order simulation of 1B instructions. From simplescalar simulations, we obtained the access counts for various structures such as the integer functional units, RF, and caches.

Table 1: Processor Model used for Evaluations.

Processor	Fetch, Decode, Issue and Commit: 4
ROB	128/64
LSQ	64/32
Caches	L1 I/D Cache 64KB 2-way, Hit Latency: 1-cycle, Unified L2 Cache of 2MB, 8-way, Hit Latency: 12-cycles
Memory Latency	100 cycles
Branch Predictor	Gshare predictor with table size: 4096 BTB 1024 2
Functional Units	Integer ALUs:4 Integer Multiplier/Dividers:2

To report the energy savings of the proposed clock gating scheme (while accounting for the overhead of the added circuitry), we used Hspice-based simulations using a 45nm CMOS technology obtained from the predictive technology models (PTM) [10]. Input registers of different stages of an FU were modeled as master-slave Flip Flops, implemented at the transistor-level, and simulated with Hspice to obtain the energy consumption when the clock is not gated as well as when the clock is gated. Furthermore to model a typical integer ALU, we designed and implemented a 32-bit adder, assuming for simplicity that an integer ALU consists of an adder, at transistor level and simulated it with Hspice. In order to obtain the energy consumption in the adder circuit, we divided the average switching activity per bit of the adder input operands into four ranges: [0, 25%), [25%, 50%), [50%, 75%) and [75%, 100%]. The corresponding energy consumptions were obtained by Hspice by performing Monte Carlo simulation of the adder circuit under appropriate bit-level switching activities taken from Simplescalar simulations. More precisely, we obtained the average bit-level switching activities for inputs of various integer ALUs in the target processor from simplescalar simulations and used these activity values to estimate power savings on the adder circuit.

To model the RF and cache structures, we used CACTI [11] with the 45nm CMOS technology parameters and the machine configuration reported in Table 1.

We evaluated two processor configurations with respect to ROB and LSQ sizes, denoted as ROB/LSQ set to 64/32 and 128/64. By increasing sizes of the ROB and LSQ, the proposed clock gating solution performs better since by increasing these sizes, the impact of branch misprediction increases and we encounter more opportunities to save energy (cf. Figure 5). Increasing the issue width also increases the number of instructions per mispredicted branch [12]; thus, it will have a similar effect.

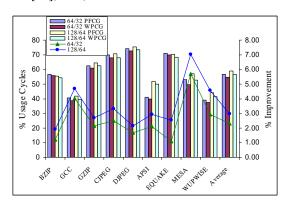


Figure 5: Usage cycles fraction in integer ALUs and percentage decrease in the usage cycles due to WPCG.

Figure 5, on the primary (left) Y-axis, shows the average value of the percentage of usage cycles in integer ALUs for different benchmarks. The PFCG scheme takes advantage of the fact that ALU usage is not 100% and gates the clock signal of the stage registers of different ALUs during the idle cycles, and hence, saves power. The WPCG scheme, which after detecting a branch misprediction does not issue wrong-path instructions, increases the idle cycle fraction and reduces the ALU usage, as shown on the secondary (right) Y-axis of Figure 5. On average, WPCG reduces ALU usage cycles by 2.95% for ROB/LSQ=64/32 and 3.87% for ROB/LSQ=128/64. It is evident from these results that WPCG creates more opportunities for clock gating compared to PFCG.

Of the presented clock gating schemes, the PFCG technique incurs negligible overhead, one bit register for the *CEBit* per 32 or 64 bits registers. The WPCG technique incurs moderate energy overhead because we activate the wrong-path instruction detection circuitry of Figure 4 only after detecting a mispredicted branch. The energy overhead due to the overhead circuitry is accounted for by implementing the circuitry of Figure 4 in Hspice. Note that,

as mentioned earlier, the WPCG technique also reduces switching activity in the combinational logic between the clock gated register sets since it prevents the wrong-path instructions from being issued. Hence WPCG saves power not only on clock pins of the stage registers but also in the combinational logic blocks. Figure 6 shows the energy consumption in the stage registers and the combinational logic of the integer ALUs for PFCG and WPCG schemes with the ROB/LSQ configuration of 128/64. On average, WPCG expends 2.43% less energy in the combinational logic of ALUs and 2.41% less energy in stage registers compared to PFCG.

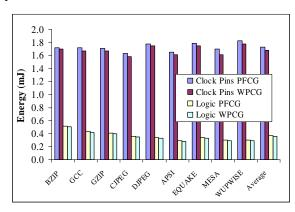


Figure 6 Energy consumption in the combinational logic and stage registers of the integer ALUs

Since the WPCG scheme prevents the wrong-path instructions from being executed, it reduces RF read accesses as most of the wrong-path instructions will access the RF to read input operands. Furthermore the cache accesses are also typically reduced since the wrong-path instructions can include load instructions. Notice that the store accesses to the cache are not affected since stores are executed only on commit. We used CACTI tool [11] to get per access dynamic energy dissipation for L1 data caches and the RF implemented in the 45nm PTM technology.

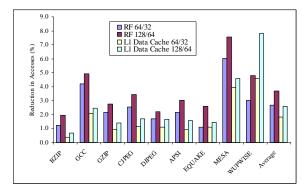


Figure 7 Reduction in RF and cache accesses due to WPCG

Figure 7 depicts the percentage reduction in the number of accesses made to the RF and L1 data cache for WPCG. As shown in this figure, WPCG with the ROB/LSQ

configuration of 128/64 reduces the RF accesses by 3.69% and L1 data cache accesses by 2.60%, resulting in similar energy reduction in RF and L1 data cache. It was reported by [13] that wrong-path instructions may do useful prefetches that can in turn result in reducing the overall execution time for the whole benchmark; However we did not notice any such effect for our selected benchmarks. This is likely because of the smaller issue-width, memory latency, and branch misprediction penalty values used in our simulations (in contrast to the aggressive values assumed in [13], we assumed parameter values that match today's commercial processor implementations).

Though WPCG incurs a cycle penalty in detecting wrong path instructions because of mispredicted branches, it does not affect the overall IPC since misprediction rates are normally very low.

Table	2.	IPC	Degradation	for	WPCG
Laine	~ .	11 (	Degradation	ш	WILLIAM.

Benchmarks	% Change in IPC		
	ROB/LSQ: 64/32	ROB/LSQ: 128/64	
BZIP	0.07	0.13	
GCC	0.61	0.66	
GZIP	0.32	0.41	
CJPEG	0.39	0.40	
DJPEG	0.22	0.34	
APSI	0.56	0.33	
EQUAKE	0.58	0.14	
MESA	0.87	0.74	
WUPWISE	0.91	1.81	
Average	0.63	0.39	

Table 2 shows that for the simulated benchmarks WPCG on the average incurs less than 1% IPC degradation.

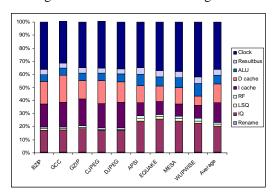


Figure 8: Energy dissipation distribution for different benchmark

Figure 8 shows the distribution of energy dissipations among the major on-chip components obtained by simplescalar/Wattch [14] simulation for 130nm technology. Among these components, the techniques proposed in this paper are aimed at reducing power in clock, data cache, RF and ALU. The baseline PFCG saves, on average, 38.50% energy in the clock tree, which translates into 13.93% energy savings over all these major on-chip components. In comparison, WPCG saves additional 2.05% in the clock

tree, 2.43% in ALUs, 3.69% in RF and 2.60% in data cache, which translates into 16.26% energy savings over the major on-chip components.

#### V. CONCLUSION

We presented a clock gating scheme that deterministically clock gates the functional units in modern out-of-order superscalar processors to save power. Baseline clock gating scheme PFCG clock gates the stage registers associated with FUs during idle cycles for the FUs. On the average PFCG reduces energy consumption by 13.93% over major on-chip components compared to no clock gating case. WPCG takes branch mispredictions as opportunities to save energy and blocks wrong-path instructions from executing after a branch has been resolved. WPCG provides more idle cycles for PFCG to exploit clock gating and also reduces RF and cache accesses caused by wrong-path instruction execution. Accumulating all these energy benefits, WPCG on the average saves 16.26% energy over the major on-chip components.

#### **REFERENCES**

- [1] V. Tiwari, D. Singh, S. Rajgopal, G. Mehta, R. Patel, and F. Baez, "Reducing power in high-performance microprocessors" In *Proc. of the 35<sup>th</sup> DAC Conf.*, June 1998.
- [2] A. Klauser, D. Grunwald, S.Manne "Pipeline gating: Speculation control for energy reduction", In *Proc. of the 25<sup>th</sup> Int'l Symp. on Computer Architecture*, July 1998.
- [3] J.L. Aragon, J. Gonzalez, and A. Gonzalez, "Power-aware control speculation through selective throttling". In Proc. of the 9<sup>th</sup> Int'l Symp. on High-Performance Computer Architecture, February 2003
- [4] H. Li, S. Bhunia, Y. Chen, T. N. Vijaykumar, and K. Roy, "Deterministic clock gating to reduce microprocessor power" In Proc. of the 9<sup>th</sup> Int'l Symp. on High-Performance Computer Architecture, February 2003.
- [5] H. M. Jacobson," Improved Clock-Gating through Transparent Pipelining." In Proc. Of Int'l Symp. on Low Power Electronics and Design, August 2004.
- [6] H. M. Jacobson et al, "Stretching the limits of clock-gating efficiency in server-class processors," In 11th International Conf. on High-Performance Computer Architecture (HPCA-11), February 2005, pp. 238–242.
- [7] http://www.simplescalar.com
- [8] <a href="http://www.spec.org">http://www.spec.org</a>
- [9] C. Lee, M. Potkonjak, W. H. Mangione-Smith, "MediaBench: A Tool for Evaluating and Synthesizing Multimedia and Communications Systems," In *Proc. of Int'l Symposium on Microarchitecture*, December 1997.
- [10] http://www.eas.asu.edu/~ptm/
- [11] http://quid.hpl.hp.com:9081/cacti/
- [12] R. S. Chappell, F. Tseng, A. Yoaz, and Y. N. Patt, "Difficult-path branch prediction using subordinate microthreads," In Proc. of Int'l Symp. on Computer Architecture, May 2002.
- [13] O. Mutlu, H. Kim, D. N. Armstrong, and Y. N. Patt," An analysis of the performance impact of wrong-path memory references on out-of-order and runahead execution processors." *IEEE Trans on Computers*, 54(12):1556–1571, Dec. 2005.

[14] D. Brooks et al., "Wattch: A Framework for Architectural-Level Power Analysis and Optimizations," In *Proc. of the Int'l Symp. on Computer Architecture*, June 2000.